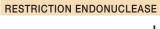
#### **Product Datasheet**





5'...GACNNNNGTC...3' 3'...CTGNNNNCAG...5'

Product No : RE1234

Quantity : 50



Lot ExpiryDate

 $\begin{array}{lll} Concentration & : & 10u/\mu I \\ Supplied \ with & : & 1ml \ of \ 10X \ Buffer \ V5 \\ \end{array}$ 

1ml of 10X Buffer UB 0.5ml Diluent Viva Buffer A

(BSA included in all Reaction Buffer)

Store at -20°C



info@vivantechnologies.com

# Reaction Conditions:

# Buffer V5

30mM Tris-acetate (pH 7.9 at 30°C), 10mM Mg-acetate, 60mM K-acetate, and 100μg/ml BSA.

# Incubate at 65°C.

Dilution: Viva Buffer A

10mM Tris-HCl (pH 7.4 at 25°C), 50mM KCl, 0.1mM EDTA, 1mM DTT, 200μg/ml BSA and 50% glycerol.

#### Thermal Inactivation: None

# Storage Buffer:

10mM Tris-HCl (pH 7.5), 50mM KCl, 0.1mM EDTA, 7mM 2-mercaptoethanol, 200μg/ml BSA and 50% glycerol.

#### **Unit Definition:**

1u is defined as the amount of enzyme that is required to digest  $1\mu g$  of DNA in 1 hour at  $65^{\circ}C$  in  $50\mu l$  of assay buffer.

### **Quality Control Assays:**

# Ligation/ Recutting Assay:

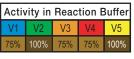
After 10-fold overdigestion with **BstPA I**, less than 5% of the DNA fragments can be ligated and recut.

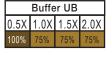
#### Overdigestion assay:

An unaltered banding pattern was observed after  $1\mu g$  of DNA was digested with 20u of BstPA I for 16 hours at 25°C.

\* Incubation at 65°C for 16 hours will cause

### Star Activity.





\* Buffer UB is provided for double digestion purpose.

### NOTE:

- \* Total reaction volume dependent on experiment.
- \* The amount of enzyme to be used is very much dependent on the DNA template.
- \* For plasmid DNA, 5-10X more enzyme is required.

#### **Example of Digestion Reaction**

Enzyme : 1 unit

Lambda DNA 0.3µg/µl : 3.33µl (1µg DNA)

10X Reaction Buffer : 5μl

Sterile Distilled Water : Up to 50µl

Product Use Limitation
This product is for research purposes and *in vitro* use only.

V i V a n t i S | www.vivantechnologies.com

